

Bloom Ball Novel Dodecagon Craft-Activity Assembly Directions

(** Please note, pictures are from an End of the Year Dodecagon craft, but **ASSEMBLY OF THE BALL IS THE SAME**)

1. Cut out each panel and fold the circle shapes up to show only the pentagon.





2. Choose a single panel to be the base. Select 5 panels to glue to the base (You may also wish to staple them instead of gluing). Be aware of the layout and orientation of the panels before gluing (or stapling). Repeat Step #2 with the second set of 6 panels.



1. Feecupsandlessonblans2016


1 1 11 11 1

П тип

Bloom's Ball Novel Dodecagon Craft-Activity Assembly Directions


(** Please note, pictures are from an End of the Year Dodecagon craft, but ASSEMBLY OF THE BALL IS THE SAME)

After gluing (or stapling) the panels to the bases, glue (or 3. staple) the sides to each other. The result will look like two half bowls.






Glue or staple the two halves together to create the 4. Dodecagon.



· ..]



Πŀ	· · ·								
÷									
Ŀ.		Bloom's Ball:							
È		DIUUIII 5 DUII.							
E	Comprehension Activities								
E	1.	Main Characters: Write the names of all main characters.	Ξ						
_	1.		=						
	0	Then choose 1 to describe in detail. Include a picture.							
<u>:</u>	2.	3 7 3	<u>-</u>						
	•	your five senses: See, Hear, Feel, Taste and Touch	_						
E	3.	Title Page, Author and YOUR NAME include a "new book	Ξ						
		cover"							
	4.	Vocabulary : Write and define 6 words from the novel that							
•		you believe a classmate may not know.							
•	5.	Theme: Describe the theme of the novel. Write the Theme							
E		Topic at the top, and then use details from the novel to	=						
E		support your theme sentence.	Ξ						
	6.	Author Facts: Research the author and write 5 interesting							
:		facts about the author.	÷						
	7.	Connections : Describe a connection you have personally							
		made with the story. Then, make a connection with another							
E		book or movie that you have read/seen. Think about	Ξ						
÷.		something with a common theme.	_						
Ė	8.	Likes and Dislikes: Write 3 likes and 3 dislikes of the novel							
:	Ο.	in well written sentences.	2						
<u> </u>	q .		_						
	٦.	Find four examples of figurative language and write them in							
· 	10	complete sentences. Choose one to illustrate.	· ··						
E		Describe the conflict in the story. How is it resolved ?							
ŀ	.	Find a quote that relates to the theme of the story. Write							
Ė		the quote and describe how it relates to the story. Use	·						
:		evidence from the story to support your work.	:						
_	12.	Your Choice.	_						
Ľ.		** Crunched for time? Make this a group project!	:						
©co	Öcoffeecupsandlessonplans2016								
	1 * •		• L						

BLOOM'S BALL NOVEL RUBRIC PG.I

	6	4	2	0
Main Characters	Student has given the names of all main characters and has described in detail one character.	Student has given the names of a few main characters and has described one character but not in detail.	Student has given the names of some main characters and has written a small amount about a character.	Student has only listed the names of the characters, and not provided a detailed description of one character.
Setting	Student has described the setting of the story in complete details using all 5 senses.	Student has attempted to describe the setting of the story but has given few details	Student has made a limited attempt to describe the setting with little or no details.	Student has described an event other than the setting of the story.
Title, Name, Author	Student has written all elements of the page legibly.	Student has written most elements of the page legibly.	Student has missing elements on the page.	Student has not written elements on the page or writing is not legible.
Story Vocabulary	Student has included all 6 vocabulary words and definitions.	Student has included 4–5 vocabulary words with definitions.	Student has included 1–3 vocabulary words with definitions	Student has given no vocabulary words or vocabulary words do not include definitions.
Theme	Student has identified a theme of the story, written a theme topic, theme sentence and provided details from the story to support the theme.	Student has identified a theme of the story, and written a theme topic, but has failed to include a theme sentence. Details from the story support the theme.	Student has identified a theme topic but not included details from the story to support the theme choice.	Student has failed to identify or support a theme in the story.
Author Facts	Student has written 5 interesting facts about the author.	Student has written 3-4 interesting facts about the author.	Student has written 1-2 interesting facts about the author.	Student has provided no facts about the author.

BLOOM'S BALL NOVEL RUBRIC PG.2

	6	4	2	0
Connections	Student has made a personal connection and a text to text connection with the story.	Student has made a text to text connection but not a personal connection to the story.	Student has made only a personal connection to the story.	Student has failed to make a connection to the story.
Likes and Dislikes	Student has identified 3 likes and 3 dislikes of the story.	Student has identified a combination of 4-5 dislikes or likes about the story.	Student has identified a combination of 2-3 likes or dislikes about the story.	Student has identified only 1 like or dislike about the story.
Figurative Language	Student has found four examples of figurative language and written them in complete sentences. Student has illustrated one of the examples.	Student has identified 3-4 examples of figurative language, written them in a sentence or not illustrated one example.	Student has only identified the figurative language, has not written them in a sentence or illustrated an example.	Student has written 2 or less pieces of figurative language, not written the figurative language in a sentence, or illustrated an example.
Conflict	Student has identified a conflict in the story and explained how it has been resolved.	Student has identified a conflict in the story but not how it is resolved.	Student has identified only the resolution in the story.	Student has not identified a conflict or a resolution within the story.
Quote	Student has found a quote in the story that relates to the theme and used evidence to support the quote	Student has found a quote but does not identify the relationship with the theme.	Student has found a quote for but provides no evidence from the book to support the theme.	Student only writes a quote, or no quote is provided.
Attractiveness	The Bloom Ball is exceptionally attractive in terms of design, layout, and neatness.	The Bloom Ball is attractive in terms of design, layout and neatness.	The Bloom Ball is acceptably attractive though it may be messy.	The Bloom Ball is distractingly messy or very poorly designed. It is not attractive.

